

LOK BUSINESS SCHOOLS

2022 EDITION RESULTS



### **HSE Moscow**

www.positiveimpactrating.org

## LEVEL 3 PROGRESSING



Average = the average result of all schools participating in the PIR 2022 Edition

#### PARTICIPATION RATE

**228**/ 50

**69**/ 50

**297**/100 min.

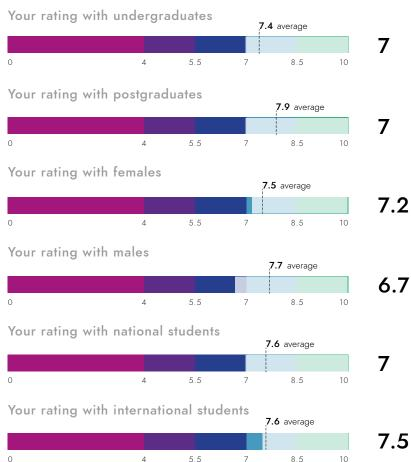
Students Undergrad.


Students Graduates

Total Respondents

Using 100 responses as a cut-off point to include a school in the rating strengthens the reliability and validity of the data and results. Some exceptions are made for smaller schools or those with only graduate cohorts.

#### STATISTICAL ANALYSIS | Overall Score

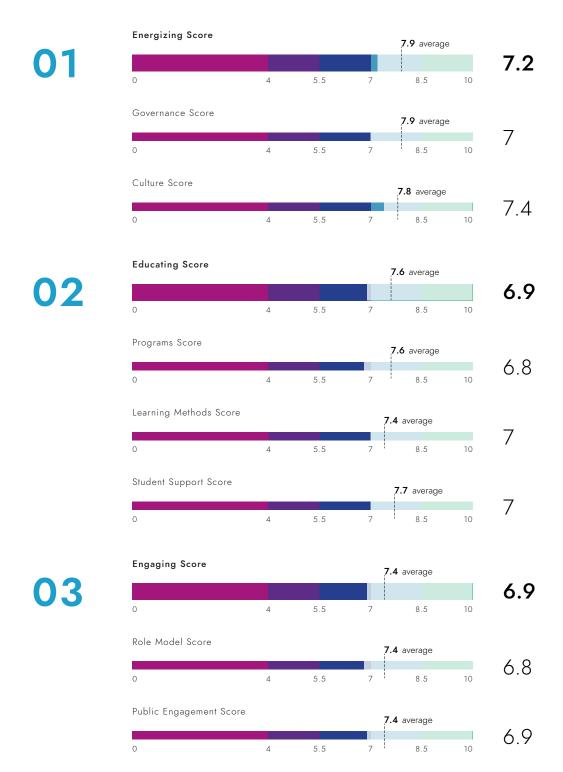




The PIR levels were defined using a decreasing size of a level on the 10 point scale, to express an increasing challenge to reach higher levels. The end point for level 1 was chosen by using the lowest score achieved by a school. The characterizations of the different levels refer to the developmental stage of the business school.

## PIR AREAS & DIMENSIONS

#### Your Positive Impact Rating broken down



# What can you do now?

- Visit your PIR Dashboard at www.pirdashboard.org/login to view more data and analyse the full results
- **2. Analyze your school's results** and share your conclusions widely with students and student organizations
- **3. Arrange a meeting** between engaged staff and students to plan actions for change